
PRESTO

Processor/Stainer for high-quality frozen sections



Need good results? Start with good preparation

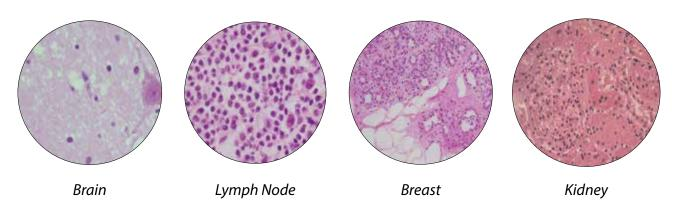
The clinical laboratory relies heavily on the frozen section technique to provide intraoperative consultations when the surgeon requires a rapid diagnosis or immediate feedback relating to surgical margins.

Frozen sections provide a short turnaround time (15-20 minutes) but with the disadvantage of lower diagnostic quality than paraffin sections due to cryoembedding artifacts and variability of staining protocols. A major reason for the lower quality versus a FFPE section is that frozen sections are only stained while FFPE sections are <u>first</u> processed (fixation + dehydration + clearing) and subsequently stained.

PRESTO is an innovative benchtop processor/stainer for high quality frozen sections. It features a standardized approach to <u>first</u> processing the slide, with FineFIX (a Milestone proprietary solution) followed by fully automated staining protocols.



Improve morphology of your frozen sections



Results obtained with porcine tissues in less than 10 minutes including PrestoCHILL cryo-embedding, cutting, plus processing and H&E staining with PRESTO unit.

Improve morphology and total staining turnaround time

Fixation


Dehydration 1 MINUTE

Clearing

H&E Staining] 3 MINUTES



PRESTO. The final step towards high-quality frozen sections



PRESTO - Benchtop processor/stainer


What sets us apart?

THE UNIQUE COMBINATION OF SLIDE PROCESSING*, WITH FULLY PROGRAMMABLE STAINING PROTOCOLS.


Simple. Intuitive operation makes everyone an expert



Position slide rack over the FineFIX processing vessel.



Close cover.



Press START.



After 4 minutes slides are stained. Slides are now ready for coverslipping and examination.


This is processing/staining the way it should be

FULLY AUTOMATED

FAST: 4 MINUTES FOR 6 SLIDES

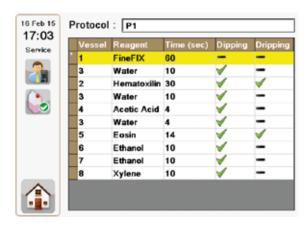
QUALITY RESULTS, INDEPENDENT OF OPERATOR SKILL
STANDARDIZED STAINING RESULTS
OPEN STAINING REAGENT PLATFORM
FULLY DOWNLOADABLE DOCUMENTATION

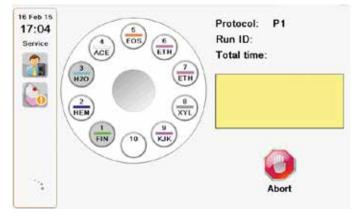
The unique protocol of PRESTO



1 Immersion of a rack with up to 6 slides for 60 seconds in preheated (37°C) FineFix solution for simultaneous: *specimen fixation, dehydration and clearing.*FineFix is a patented (EP 1455174B1-US 20050074422) formalin-free solution, ethanol based (70%) ideal for histological applications and molecular studies.

Easy operation





Operator can easily set protocols to fit his lab requirements.

User friendly intuitive software.



PRESTO unique features

IMPROVED MORPHOLOGY

Assure high quality, consistent staining results independent from operator skill.

HIGH PRODUCTIVITY

Improve flow and productivity. While slides are automatically stained, the operator is free to cryoembed and cut new specimens.

FAST

Reduce processing/staining time to 4 minutes.

HIGH FLEXIBILITY

Set and modify protocols according to your specific requirements Use your own staining reagents.

FULL DOCUMENTATION

Enable both updating of sotware and downloading of event logs through USB port.

•SAFE

Built-in exhaust system.

Technical specifications

- Processor/Stainer for up to 6 slides
- 4.3" touch screen terminal. 1 USB port
- Dimensions: h 80 cm/31.5" (with cover open 87,5 cm/34.4") w 40 cm/15.7" d 92cm/36.2"
- Weight: 60Kg 132 lbs
- Power supply: 230V~ 50/60Hz or 115V~ 60Hz (500W)



MILESTONE Srl - Via Fatebenefratelli, 1/5 - 24010 Sorisole (BG) - Italy Tel: +39 035 4128264 - Fax: +39 035 575498 www.milestonemedsrl.com - email: medical@milestonesrl.com

UNI EN ISO 9001: 2008 / UNI EN ISO 13485:2012 CERTIFIED

MILESTONE MEDICAL TECHNOLOGIES, INC.

6475 Technology Avenue, Suite F, Kalamazoo, MI 49009 - USA Tel: 269-488-4950 - Toll-free: 866-995-5300 - Fax: 269-488-4949 www.milestonemed.com - email: info@milestonemed.com

in your country:	
	CATACOEN OO
	CAT360EN-00